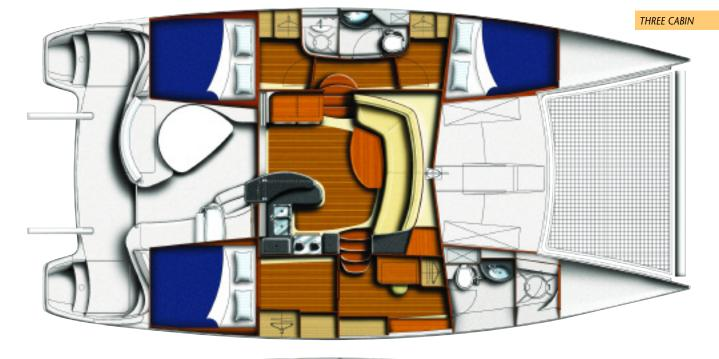
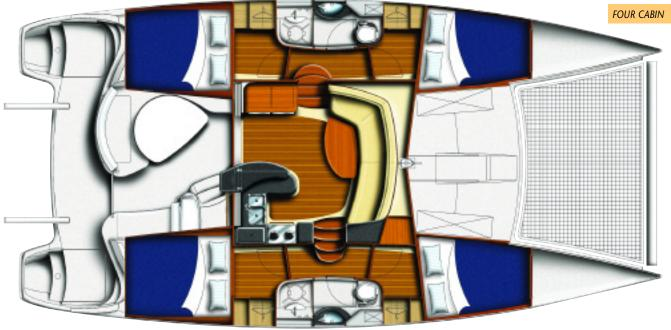
STANDARD SPECIFICATIONS

LENGTH OVERALL 39 FT 3 IN 11.97 M 11.43 M WATERLINE LENGTH 37 FT 6 IN 20 FT 1 IN 6.13 M 3FT 10 IN 1.18 M DISPLACEMENT 16,820 LBS 7,630 KG 18.86 M 61FT 11 IN MAST HEIGHT FUEL CAPACITY 92 US GAL 350 L WATER CAPACITY 206 US GAL 780 L **ENGINES** VOLVO 18 HP X 2 SAIL AREA 1,030² FT 96² M

THE DECK LAYOUT IS CLEAR AND UNCLUTTERED, WITH WALK-THROUGH ACCESS TO THE AFT SWIM PLATFORM, WIDE SIDE DECKS AND THE MAINSAIL AND JIB CONTROLS ALL LED AFT TO THE HELM STATION, FOR EASE OF HANDLING. SLEEK WINDOWS ALONG THE COACHROOF SIDES ADD TO THE ELEGANT LOOK OF THE DECK AND GIVE THE INTERIOR A LIGHT, VOLUMINOUS FEEL, WHILE LOUVER STEPS FROM THE FOREDECK TO THE COACHROOF SHADE THE SALOON AND PROVIDE EASY ACCESS TO THE MAST AND BOOM.

THE LEOPARD 40 CONTAINS ALL THE TOP FEATURES SAILORS DESIRE, INCLUDING BLUE WATER CAPABILITY WITH GREAT PERFORMANCE, SOLID CONSTRUCTION, A SUPERB ANCHORING SYSTEM, EXCELLENT VENTILATION, HIGH QUALITY EQUIPMENT, LARGE TANK CAPACITIES, A STANDARD HARD TOP, AND OFFERS EXCELLENT VALUE FOR MONEY.



















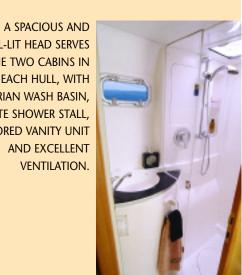


THE GALLEY-UP DESIGN INCORPORATES A SPACIOUS SALOON AREA WITH AN OPEN L-SHAPED SETTEE AND AN AFT-FACING GALLEY WITH PLENTY OF ROOM TO CIRCULATE. ELEGANT BEECH WOOD FINISHES, HIGH QUALITY CORIAN SURFACES AND HARMONIOUS FABRICS ARE USED THROUGHOUT. LARGE PANORAMIC WINDOWS AND NUMEROUS HATCHES ADD TO THE COMFORT OF THIS LIVING AREA.



FULLY EQUIPPED, THE COMPACT, MODERN GALLEY FEATURES A STOVE WITH OVEN AND BROILER AND A DOUBLE SINK WITH AMPLE COUNTER AND CABINET SPACE. AN OVERHEAD HATCH AND TWO OPENING PORTS PROVIDE EXCELLENT VENTILATION. A SOFTLY CURVED CORIAN COCKTAIL BAR OVERLOOKS THE ADJOINING COCKPIT AREA, ENABLING DRINKS AND HORS D'OEUVRES TO BE SERVED DIRECTLY IN THE COCKPIT. THE OUTSIDE DINING AREA IS PROTECTED BY A HARD-TOP, FITTED AS STANDARD.

WELL-LIT HEAD SERVES THE TWO CABINS IN EACH HULL, WITH CORIAN WASH BASIN, SEPARATE SHOWER STALL, MIRRORED VANITY UNIT AND EXCELLENT VENTILATION.







PREMIUM. IN THE 3-CABIN LAYOUT, THERE ARE TWO **GUEST CABINS IN THE PORT** HULL, WHILE THE STARBOARD HULL IS DEDICATED TO THE OWNER, WITH A PRIVATE OFFICE AREA AND LARGE BATHROOM FORWARD. THE FORWARD GUEST CABIN ALSO FEATURES A STORAGE AREA IN THE FOREPEAK.

EACH CABIN IS WELL VENTILATED WITH OPENING HATCH AND PORTS, AND OFFERS PLENTY OF STORAGE AND EXCELLENT LIGHTING. THE BEDS ARE VERY LARGE AND





TO PORT, A LARGE REFRIGERATOR-FREEZER WITH WELL INSULATED COMPARTMENTS FEATURES STYLISH FRONT-OPENING STAINLESS STEEL DOORS. THE ELECTRICAL PANEL, CD STEREO AND NAVIGATION INSTRUMENTS ARE POSITIONED ABOVE THE REFRIGERATOR THAT CAN ALSO SERVE AS A CHART TABLE.